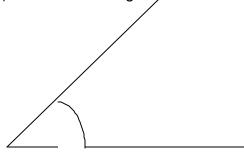
Geometric Instruments

1) Measure each interval to the nearest mm.



2) Measure this angle



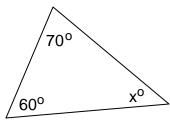
3) Construct the perpendicular bisector of this interval using a compass, clearly showing all parts of the construction.

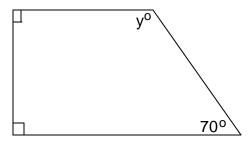


5) Accurately divide the interval PQ into 5 equal parts.

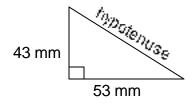
1d name

6) Find the pronumeral by calculating, not measuring.





7) Using a set square and ruler, accurately draw this right angle triangle and measure the hypotenuse.



parents signature and comment